Cornell University Library

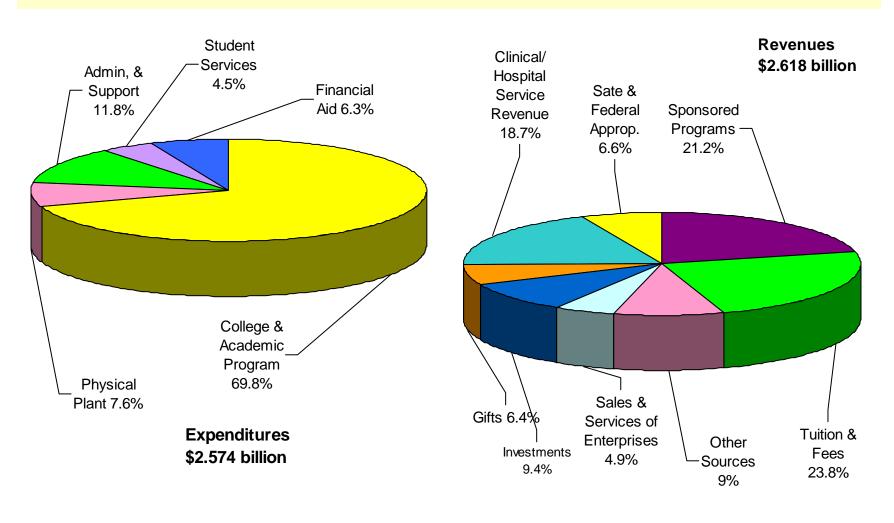
Academic Assembly Budget Presentation

May 3, 2007

Lee T. Cartmill, *Director of Finance and Administration for Cornell University Library*

Cornell University 2006/07 Financial Plan

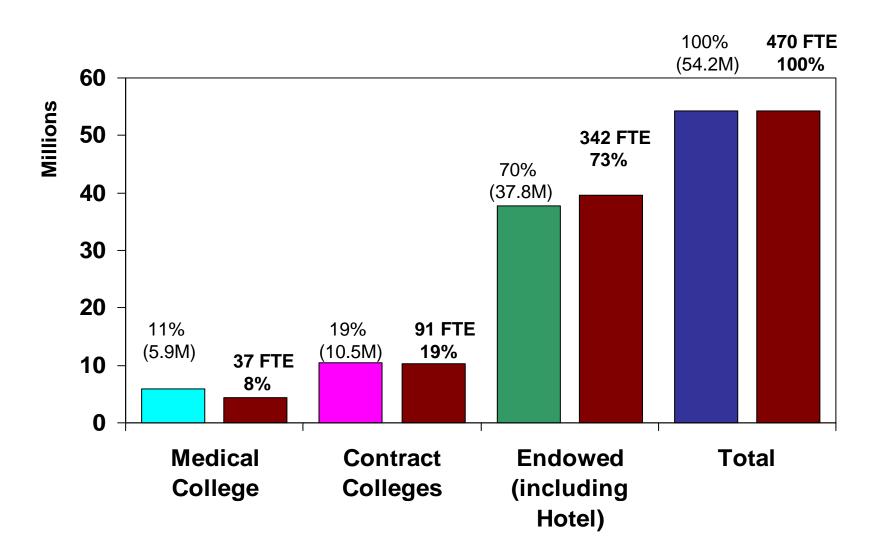
*All information taken from the Cornell University 2005/06 Financial Plan book, pg. 6



University Library Budget by Division with FTE 2006/2007

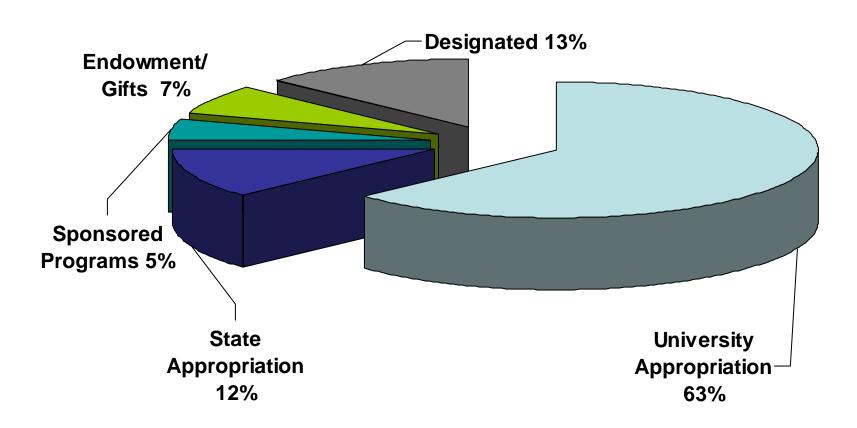
Total Budget: \$54,215,876

Total FTE: 470



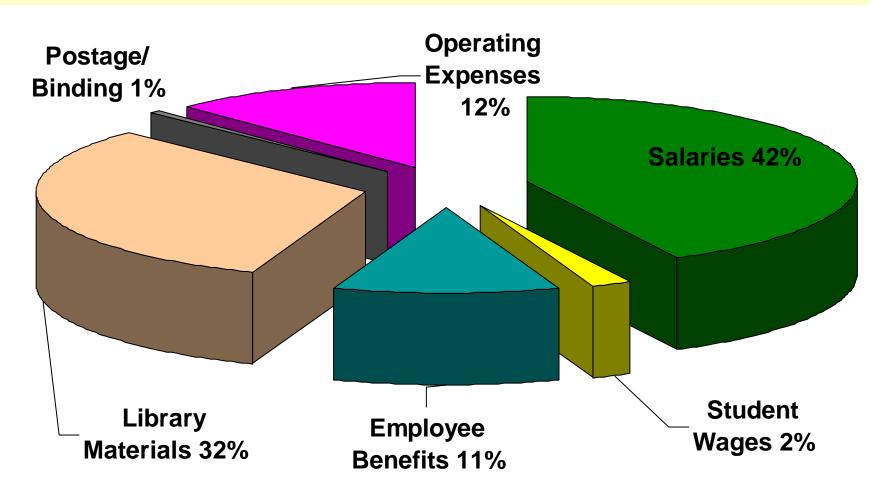
University Library Budget by Source of Funds 2006/2007 – Ithaca Campus

Total Library Budget: \$48,282,687

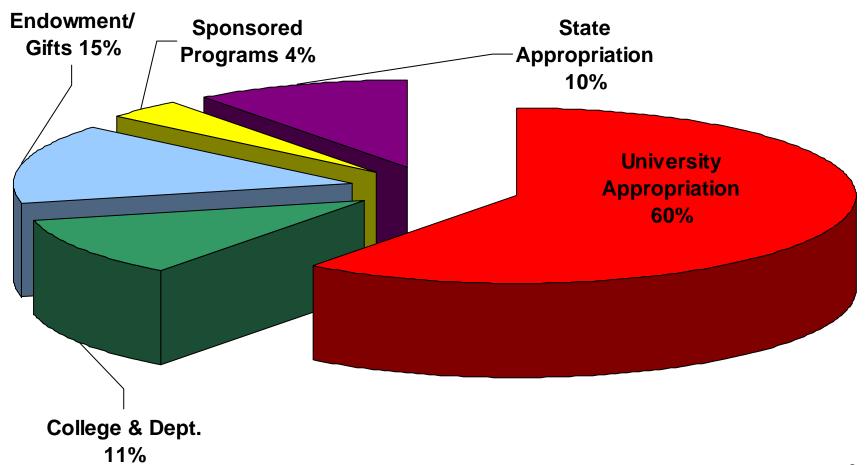


University Library Budget by Category of Expense 2006/2007 -- Ithaca Campus

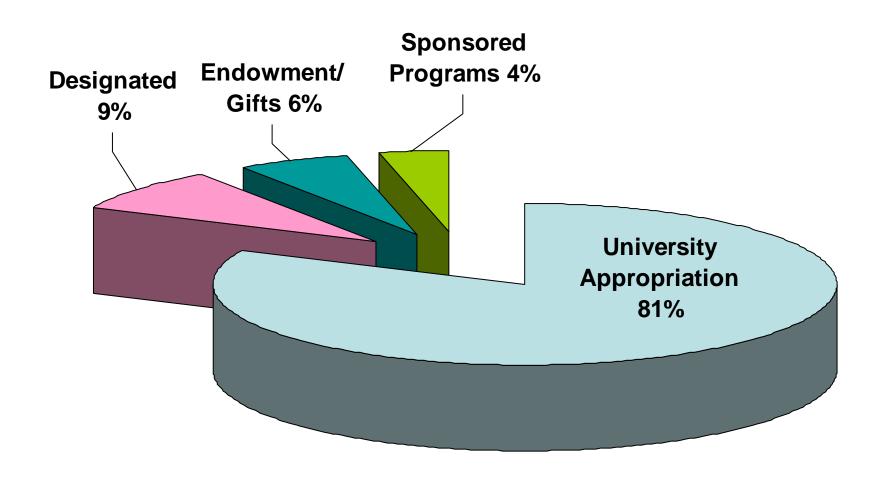
Total Library Budget: \$48,282,687



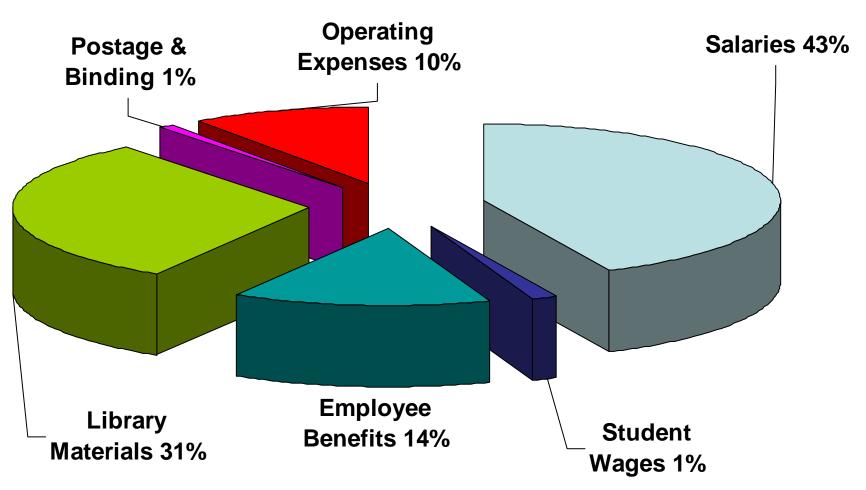
University Library Materials Budget By Source of Funds 2006/2007 – Ithaca Campus Materials Budget: \$16,209,347



University Library Endowed Budget Source of Funds 2006/2007 Total Endowed Library Budget: \$36,976,027



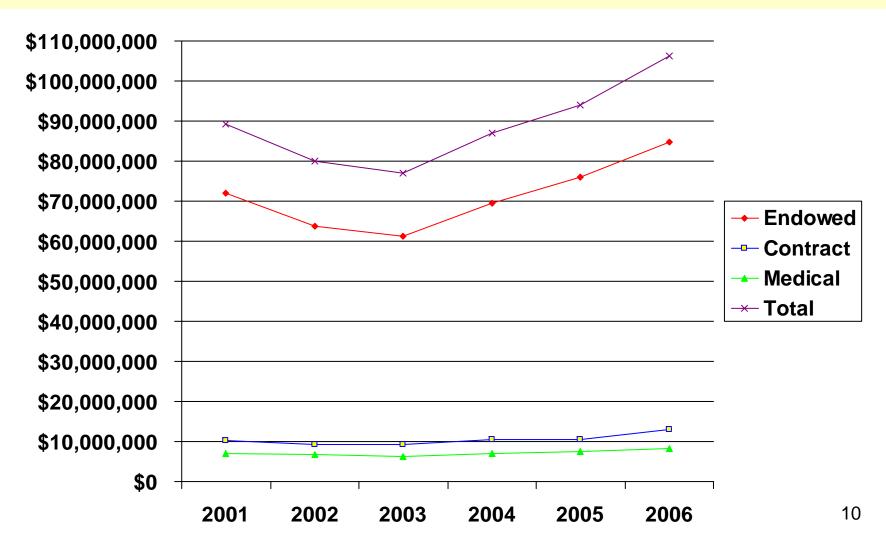
University Library Endowed Budget By Category of Expense 2006/2007 Total Endowed Library Budget: \$36,976,027



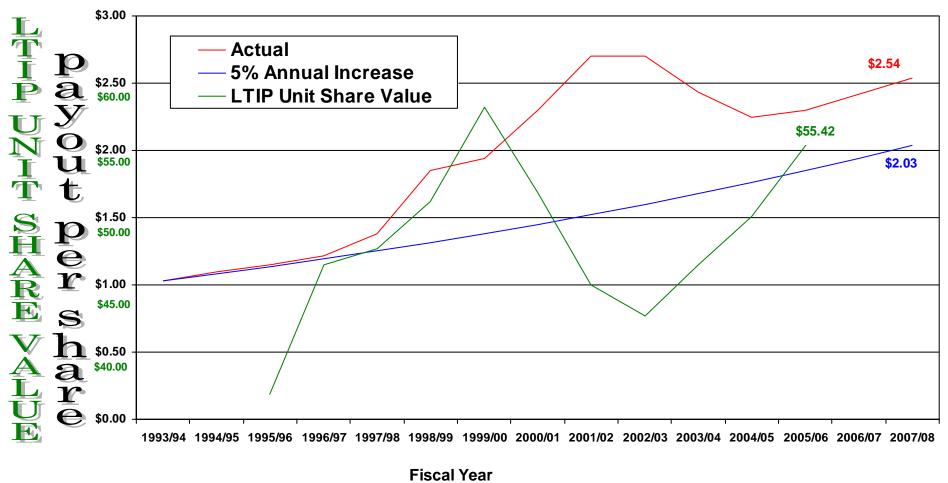
Cornell University Library Endowment Funds – Market Value June 30, 2006

	Materials	Other Uses	Total
Endowed	\$42,944,769	\$41,841,760	\$84,786,529
Mann	\$1,423,762	\$2,984,599	\$4,408,361
Geneva	\$2,424,830	\$0	\$2,424,830
ILR (Catherwood)	\$276,178	\$3,097,262	\$3,373,440
Vet (Flower-Sprecher)	\$1,123,778	\$981,227	\$2,105,005
Hotel (Nestle)	\$38,130	\$0	\$38,130
Medical	\$3,283,206	\$5,047,826	\$8,331,032
Adelson	\$63,516	\$744,235	\$807,751
Total	\$51,579,169	\$54,696,909	\$106,275,078
05/06 Payout rate based on Y/E market value	4.1%	4.1%	4.1%
Income Available	\$2,114,745	\$2,242,575	\$4,357,320

Cornell University Library Endowment 2001-2006 \$106,275,000 at June 30, 2006



University Library Endowed Payout History 1993/94-2007/08



Cornell University Library

Fact Sheet (July 1, 2005 - June 30, 2006)

ract Sheet (July 1, 2005 - June 3	0, 2000)			Total Library	Materials	Total	Number of	Net Volumes	Net Square	Proposed	Shelving	User
Library		Staff		Expend.1	Expend.	Circulation ²	Volumes	Added 3	Footage	Expansion	(Linear Feet) 4	Seats
	Acad	Non-Acad	Total	(\$)	(\$)							
IRIS												
Africana	1		2.43	164,496	25,829	11,594	21,330	459	3,078	0	2,476	27
Annex	0	7	7	228,417	n/a	42,120 5	2,203,553	374,178	79,454	0	335,722	9
Fine Arts	1	5.27	6.27	573,919	211,101	74,520	117,284	-26,068	22,148	0	16,117	248
Hotel	2	5.64	7.64	752,362	206,743	52,898	27,595	-5,516	8,094	0	4,239	102
I&LR	9	14.77	23.77	1,865,828	429,923	20,907	177,660	-18,084	67,903	0	42,754	241
Kroch (Asia)	6	1.39	7.39	**	**	**	**	**	36,619	0	79,464	194
Management	3	4.64	7.64	838,310	377,177	29,986	63,554	-9,959	14,406	0	7,920	195
Music	1.83	3.54	5.37	471,448	128,395	51,500	142,979	2,283	22,674	0	16,655	159
Olin	22.17	52.07	74.24	12,212,207	6,246,891	559,818	2,899,784	-199,177	187,227	0	279,339	1045
Uris	**	**	**	**	**	148,175	171,185	508	56,769	0	19,817	995
Total IRIS	46	95.75	141.75	17,106,987	7,626,059	991,518	5,824,924	118,624	498,372	0	804,503	3,215
ASTech												
Engineering	2.8	4.5	7.3	1,613,688	868,662	44,587	238,010	-8,563	23,815	0	27,557	241
Mathematics	1	1	2	482,658	265,417	24,900	64,851	1,312	9,438	0	8,754	104
Physical Sciences	3	5.62	8.62	1,411,385	932,019	19,699	74,052	-12,818	14,584	0	13,256	138
Veterinary	3	4.84	7.84	857,028	379,239	16,753	98,953	1,160	14,333	0	19,523	199
Total ASTech	9.8	15.96	25.76	4,364,758	2,445,337	105,939	475,866	-18,909	62,170	0	69,090	682
Life Sciences												
Adelson	0		1	54,221	6,741	1,366	13,031	1,689	1,939	0	1,508	23
Entomology	***	***	***	***	alcalcalc	***	***	***	3,305	0	6,171	25
Geneva	1		3.72	325,175	130,924	1,935	50,881	703	4,396	0	8,997	22
Mann	14	36.82	50.82	6,430,783	2,013,108	137,212	405,992	7,388	75,000	49,200	50,130	420
Total Life Sciences	15	40.54	55.54	6,810,179	2,150,773	140,513	469,904	9,780	84,640	49,200	66,806	490
Other												
Law	7.75	13.28	21.03	2,990,943	1,416,858	23,600	526,457	8,228	68,700	0	91,702	430
Medical College	7	27.33	34.33	4,426,105	1,631,275	47,432	184,833	3,886	26,633	0	u/a	239
Medical Archives	2	0	2	83,212	n/a	n/a	2,455	-18	4,769	0	6,155	6
Rare & Ms Collections	11	11.79	22.79	2,018,790	442,014	24,683	224,289	338	26,372	0	66,470	26
Central Services				Na Haranay (Sa Hara	-	2000	1000	200	200		2000	20040
Administrative Operations	1		24.41	1,772,395	n/a	n/a	n/a	n/a	n/a	n/a	n/a	n/a
Digital Lib. & Information Technologies	2		36.02	4,013,419	n/a	n/a	n/a	n/a	n/a	n/a	n/a	n/a
Library Administration	3		7.42	2,587,834	n/a	n/a	n/a	n/a	n/a	n/a	n/a	n/a
Technical Services	18.72		88.03	4,467,209	n/a	n/a	n/a	n/a	n/a	n/a	n/a	n/a
Preservation	1.35	13.66	15.01	1,023,856	61,825	n/a	n/a	n/a	n/a	n/a	n/a	n/a
Total	124.6	349.5	474.1	51,665,687	15,774,140	1,333,685	7,708,728	121,929	771,656	49,200	1,104,726	5,088

^{**} Included in Olin totals.

^{***} Included in Mann totals.

Includes salaries and fringe benefits.

² Includes all circulation and renewals (general, reserve and equipment).

³Libraries with negative figures (except Medical Archives) transferred a significant number of volumes to the Library Annex.

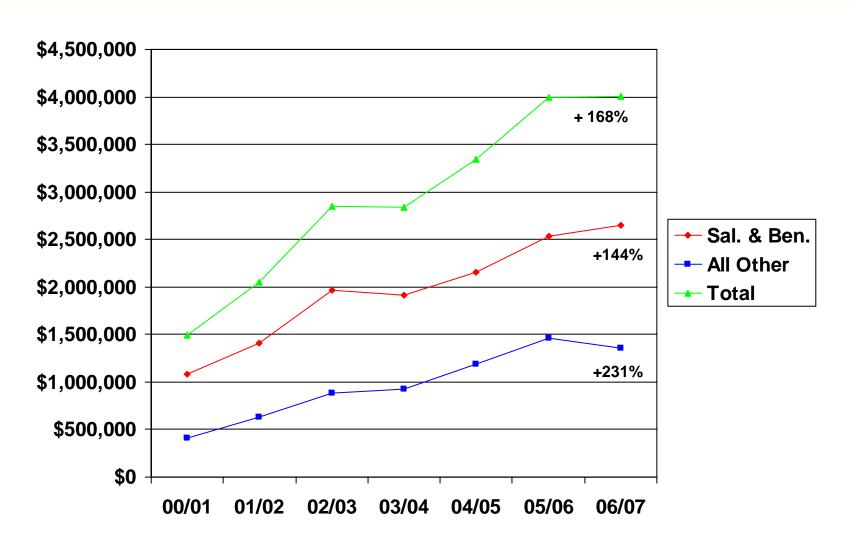
A Represents 100% capacity for all shelving and other storage mediums such as map and microform cabinets. Note that "working capacity" is often defined as 86% of full capacity to accommodate the interfiling of new acquisitions without damage to materials and avoid frequent collection shifts.

Annex figures include 23,204 charges/renewals that were made at other units.

Cornell University Library Endowed Budget Pressures May 2007

- Information Technology Infrastructure
- Materials Budget
- Student Wages
- Discretionary Resources

Library Technology Budget History Endowed Funding Sources



CUL Discretionary Sources and Uses of Funds 2006-2007 Endowed Budget

MAJOR SOURCES

- Unrestricted Endowment Income
- Short Term Investment Income
- Unrestricted Gifts
- Net Service Income (Public Copier & Printer, ILL)
- Miscellaneous

MAJOR USES

- Staffing and Related Program Costs (Alumni Affairs and Development, Communications, arXiv, DMG (non-revenue supported portion))
- Facilities Renovations
- Student Wages
- Desktop Computer Replacement
- Digitization Fund
- Miscellaneous

Cornell University Library Base Budget Reduction (General Purpose Funding) FY 1981/82 – FY 2006/07

Fiscal Year	Reduction	Comments
1981/82	\$145,000	2% of total budget
1984/85	\$146,000	1.5% of total budget; staff reductions
1987/88	\$185,000	2% of non-materials budget
1989/90	\$160,000	1.5% of non-materials budget
1991/92	\$200,000	Approximately 1.8% of non-material budget; staff reductions
1992/93*		\$130K one-time payment
1993/94	\$260,000	2.1% of non-materials budget
1995/96	\$150,000	
1996/97	\$125,000	(allowed to take half of \$250K reduction in 1997/98)
1997/98	\$125,000	
		\$250K materials, \$50K non-materials. Offset by extraordinary increase in
1998/99	\$300,000	endowment payout - net impact = 0
2002/03*		\$330K one-time payment - 1.2% of general purpose budget (including materials)
		4.6% of non-materials budget (after inflation for salary improvement). \$215K of
2003/04	\$864,300	savings realized from reduced CIT port changes (including public ports subsidy)
2004/05	\$120,000	
	\$2,780,300	
*one time only		

Cornell University Library Other Budget Related Items May 2007

- Large Scale Digitization Initiative
- Conference Travel
- Workforce Planning Savings
- Facilities

Cornell University Library Facilities Update May 2007

- Mann Library
- Olin Stack Tower Renovation
- Olin Library 106 and classroom
- Annex/ Storage Facility
- Song of the Vowels
- Olin Staff Lounge Kitchen
- Milstein Hall



Association of Research Libraries 2004/05 Statistics CUL Rank Order Standings

	Rank	
Statistic	Order	Value
Volumes in Library	11	7,644,371
Volumes Added	14	136,758
Current Serials	6	80,633
Microform Units	4	8,204,567
Materials Expenditures	11	\$13,744,489
Salaries & Wages Expenditures	9	\$20,366,508
Other Operating Expenditures	6	\$7,216,615
Total Library Expenditures	9	\$41,541,659
Expenditures for Monographs	7	\$5,234,477
Current Serials Purchased	3	65,923
Expenditures for Current Serials	26	\$7,500,212
Total Items Loaned (ILL)	14	59,431
Total Items Borrowed (ILL)	38	32,339
Profesional Staff (FTE)	24	119
Support Staff (FTE)	5	313
Total Staff (FTE)	11	540
Expenditures for Electronic Materials	12	\$5,016,414
Electronic Materials/Total Lib. Materials	61	36.42